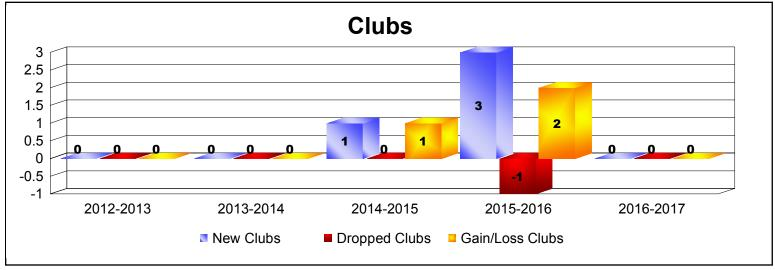
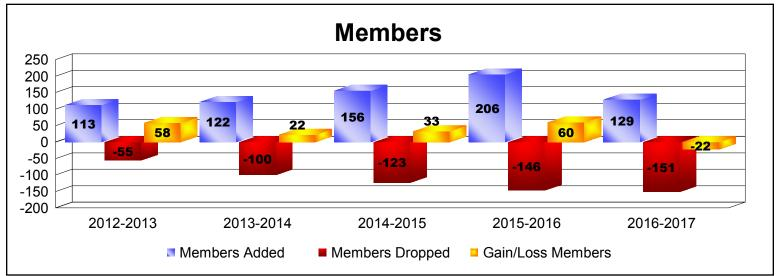
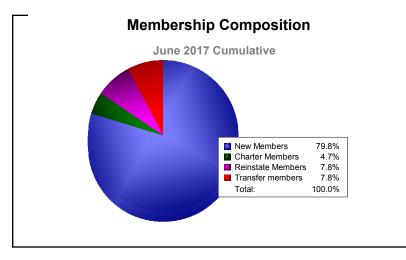
District 102 C

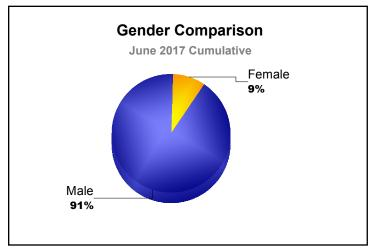
As of June 2017 Cumulative

Year	New Clubs	Dropped Clubs	Gain/ Loss Clubs	New Members	Charter Members	Reinstate Members	Transfer Members	Total Member Added	Total Members Dropped	Gain/ Loss Members
2012-2013	0	0	0	110	0	0	3	113	-55	58
2013-2014	0	0	0	114	0	1	7	122	-100	22
2014-2015	1	0	1	116	29	6	5	156	-123	33
2015-2016	3	-1	2	104	88	5	9	206	-146	60
2016-2017	0	0	0	103	6	10	10	129	-151	-22
Average	1	0	1	109	25	4	7	145	-115	30









MBR0065 Page 1 of 1 7/21/2017 12:49:17PM